FLOCARE® INFINITY™ II INSTRUCTIONS FOR USE

PRE-PROGRAMMING SET-UP (FOR PACK OR OPTRI BOTTLE)



Wash hands thoroughly, check feed and expiry date



Attach Flocare Infinity Pack giving set to prescribed feed (or water)



Screw tightly



Open door and insert giving set



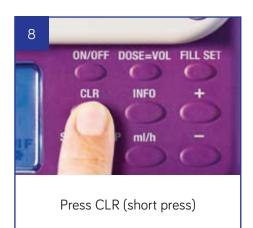
Close door (click)



Press and hold ON/OFF until beeps




displayed (after calibration symbols)

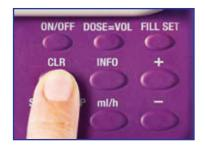




Please turn over for programming options

Programming Option 1 - Continuous feeding





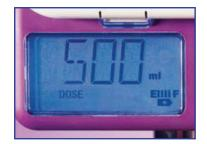


Press DOSE/VOLUME, then CLR, screen will show CONT

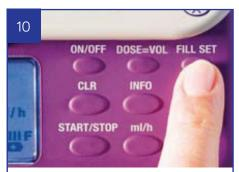
OR Programming Option 2 - Dose feeding







Press DOSE=VOL, use +/- keys to programme dose



Press and hold FILL SET until beeps; to stop fill cycle press FILL SET again. **DO NOT OVERFILL**







The RUN symbol will rotate to indicate that the pump is working

For more information call 0800 093 3672 or for online training visit nutriciaflocare.com

Information contained here relates to programming the pump only. For clinical queries contact your healthcare professional. This information is intended for patients or carers of those who have been prescribed a tube feed by a healthcare professional.

Nutricia Limited Newmarket Avenue White Horse Business Park Trowbridge, Wiltshire BA14 OXQ

